Silver Series Operator Interface Terminal

Watlow[®] Offers the Silver **Series Operator Interface Terminal to Give Your System** an Easy-to-Use, Reliable, Affordable Interface

The Silver Series is a rugged, touchscreen operator interface terminal (OIT). Available in three sizes (4.3, 7 and 10.2 inch diagonal display sizes), the OIT's feature serial and Ethernet communications with multiple controllers, universal serial bus (USB), secure digital (SD) card, data logging, flexible password security and multiple languages. The small bezel size and two-inch depth make mounting in tight spots easy.

The Silver Series programming software, EasyBuilder5000, is easy to use and features a large variety of built-in screen objects that makes it powerful. When creating screens, the user can call upon extensive graphics libraries, import custom graphics and add numeric displays, entry fields, analog meters, bar graphs and trend graphs with just a few mouse clicks. Screen objects are highly customizable, and the user can create libraries of their own objects for repeat use. The online simulator, Ethernet and USB support make testing and downloading fast. EasyBuilder5000 is part of the EZware-5000 software suite and is available as a FREE download on www.watlow.com and on the DVD-ROM found in the accessories list on page six.

The Silver Series OIT paired with Watlow® controllers is the perfect solution for your industrial process or machine control application.

Features and Benefits

Bright, 65,536 color, high resolution, graphic, touchscreen, thin film transistor (TFT) display

- · Maximizes display space in the OIT footprint
- Allows application specific interface design
- Allows viewing from a distance and at an angle
- · Highlights important process information with color and animation

User selectable portrait or landscape operation • Fits in tight spots

Ethernet, serial, USB and SD Card ports^①

- Allows options for connecting to controllers
- · Provides options for downloading projects
- · Expands memory for recipe and data log storage
- Supports external keyboard, mouse and printers
- Supports monitoring from a personal computer (PC) with free VNC Client software



Supports dozens of serial and Ethernet protocols and up to four simultaneously

- Connects to a wide range of industrial controllers and • devices
- Integrates a variety of devices to simplify complex operation tasks

Data logging, display and trending

- Helps operators monitor processes
- Reduces labor and increases accuracy by automating time-stamped data collection
- Stores captured data for future retrieval in multiple files
- Saves time by exporting data to Excel®-compatible comma separated value (CSV) files
- Improves process understanding by allowing live and historical data to be viewed on the OIT

Alarm and event monitoring and recording

- Reduces downtime by helping troubleshoot equipment and processes
- Simplifies troubleshooting by recording time and date-stamped alarm and event history
- Organizes and prioritizes alarms and events in up to 255 categories and 4 priority levels

Recipe management

Reduces errors by automating process setting changes

Offline and online simulation

- · Speeds up development by making it faster and easier to test projects
- Allows faster creation of fine-tuned interfaces by speeding up iterations

Time or trigger-based data exchange

 Simplifies integration by allowing the OIT to copy data from one controller or OIT to another

Internal, piezoelectric buzzer

Provides audible alarms and key chirp

Two-year warranty

- Provides product support and reliability
- ^① Not all ports are available on 4.3 inch models. See specifications.





Better Thermal Solutions...Faster

WIN-OIT-0711

Features and Benefits (cont.)

Audio output to third-party, amplified speakers²

· Alerts operators with sound even in noisy environments

Screen object password security with programmable hierarchy and multiple users

- Prevents errors and tampering by allowing only authorized users to access restricted items on the screen
- Allows flexible hierarchies by letting the developer assign each screen object to any of six groups and grant each user access to any combination of groups
- Provides password protection for upload, download and access to local setup
- Supports up to twelve users
- Screen object invisibility and/or interlock control
- Prevents errors by guiding operators

Powerful, easy-to-use EasyBuilder5000, programming software

- Requires only a small investment in time to create a useful interface
- Provides the ability to learn additional features as needed
- Provides advanced interface features such as animation and pop-up windows
- Image: A transmission of the second of th

Integrate multiple devices to simplify operation of complex systems



Log and graph process data for quality records and better process control

- Reduces development time by providing extensive graphical libraries and facilitating reuse with user-created libraries
- Simplifies development by allowing import of common graphic formats: bitmaps, JPEGs and animated GIFs

User-programmable macros with math functions and support for floating point

- Extends functionality
- Automates processes

TrueType fonts with Unicode (international) characters and language switching feature

- Makes screens easy to read by allowing bold, italic, underlined, scrolling and blinking text to direct operator's eyes
- Prevents errors by communicating with users in their native languages
- Reduces development and support by allowing inclusion of up to eight user-selectable languages in a project

UL®, NEMA 4, CE, RoHS

- Allows use in harsh industrial environments
- Assures prompt product acceptance
- ⁽²⁾ Not available on all models. See specifications.



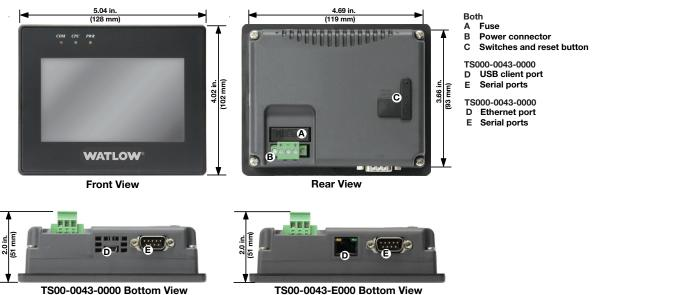
Include the types of displays users understand such as gauges, sliders and bar graphs to make screens intuitive



Create screens that guide work flow

Dimension and Connection Diagrams

Models TS00-0043-0000 and TS00-0043-E000

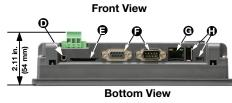



TS00-0043-0000 Bottom View

· | •

Model TS00-0070-0000

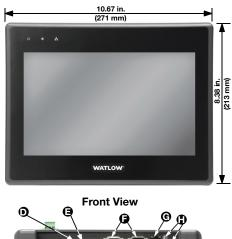








- Α Fuse в
 - Power connector
- Switches and reset button С
- Ď Audio output
- Е SD card slot Serial ports
- F G
- Ethernet port
- н USB host and client ports

Model TS00-0100-0000







Fuse Α

D

- в Power connector С
 - Switches and reset button Audio output
 - SD card slot
- Е F Serial ports
- G Ethernet port
- н USB host and client ports

Specifications

	Model Number				
Feature	TS00-0043-0000 TS00-0043-E000 TS00-0070-0000		TS00-0100-0000		
Processor Type	400 MHz, 32-bit, RISC, fanless				
Memory	128MB Flash, 64MB DRAM				
Ethernet Port	None		10/100 Base-T (RJ45)		
Serial Ports		COM1: RS-232 or RS-485 (2-wire or 4-wire) COM3: RS-485 (2-wire)		COM1: RS-232 or RS-485 (2-wire or 4-wire) COM2: RS-232, COM3: RS-232 or RS-485 (2-wire)	
USB Host (Type A) Version 1.1	No	ne	1 each		
USB Client (Type B) Version 2.0	1 each	1 each None		1 each	
SD Card Slot	No	ne	1 each		
Real Time Clock	No	ne	Built-in		
Audible Alarm and Key Chirp		Piezoelec	tric buzzer		
Audio Output	No	ne	Line out		
Display Size (W x H)	3.74 x 2.12 in,	(95 x 54 mm)	6.1 x 3.4 in. (154 x 87 mm)	8.75 x 5.25 in. (222 x 133 mm)	
Display Type	TFT LCD				
Resolution (Pixels)	480 x 272 800 x 480		x 480		
Colors	65,536 (16-bit) min.				
LED Backlight Brightness	500 cd/m ²		300 cd/m ²		
Contrast Ratio	600:1		500:1	300:1	
Viewing Angle	Top, bottom, right, left: 50/70/70/70		Top: 40°, bottom, right, left: 60°	Top: 55°, bottom, right, left: 65°	
Backlight Longevity	30,000 hours		50,000 hours		
Touchscreen Type	4-wire analog resistive				
Touchscreen Resolution	Continuous				
Touchscreen Light Transmission	Greater than 80%				
Touchscreen Lifespan	1,000,000 activations min.				
Operating Temperature	32 to 122°F (0 to 50°C)		-14 to 113°F (-10 to 45°C) 32 to 113°F (0 to 45°		
Storage Temperature	-4 to 140°F (-20 to 60°C)		-13 to 158°F (-25 to 70°C)		
Relative Humidity	10 to 90% @ 40°C (non-condensing)				
Operating Shock Resistance	10 to 25 Hz (X, Y, Z direction 2G, 30 min.)				
Environmental Ratings	IP65, NEMA 4, NEMA 4X (indoor only)				
Agency	CE, RoHS, UL [®] , FCC Class A				
Enclosure	Plastic molded				
Mounting	Panel Panel/VESA 75		75 compatible		
Dimensions Cutout (W x H)	4.69 x 3.66 in.	(119 x 93 mm)	7.55 x 5.43 in. (192 x 138 mm)	10.20 x 7.91 in. (259 x 201 mm)	
Dimensions Overall (W x H x D)	5.04 x 4.02 x 2.00 in.	4 Y 4 112 Y 2 111 lb (128 Y 1112 Y 51 mm)		10.67 x 8.38 x 2.20 in. (271 x 213 x 56 mm)	
Weight	0.7 lbs	(0.3 kg)	1.8 lbs (0.85 kg)	3.4 lbs (1.6 kg)	
Input Power: Voltage		24\	/DC		
Input Power: Current		250mA max.		300mA max.	

EZware-5000 Software System Requirements

- Compatible Operating Systems:
- Windows[®] 7 (32-bit and 64-bit)
 Windows[®] Vista (32-bit and 64-bit)
- Windows® XP

EZware-5000 Software Suite

The EZware-5000 software suite includes EasyConverter, EasyBuilder5000, Project Manager and Recipe/Extended Memory Editor programs.

HMI IP, Password Type : Watlow TSOO Series Settings Reboot HMI Connection Editor Editor Editor Editor EasyBuilder5000 EasyConverter EasyPrinter Recipe/Extended Memory Editor EasyAddressViewer Build Download Data for CF/ USB Disk Transfer Download Upload Simulation Ocfilina Simulation Offilina Simulation	🦪 Project Manager				
Settings Reboot HMI Connection Image: Connection Ethernet Image: USB cable (N series only) Editor EasyBuilder5000 EasyConverter EasyPrinter Recipe/Extended Memory Editor EasyAddressViewer Build Download Data for CF/ USB Disk Transfer Download Upload	HMI IP, Password				
Connection O Ethernet O Ethernet O USB cable (N series only) Editor EasyBuilder5000 EasyConverter EasyPrinter Recipe/Extended Memory Editor EasyAddressViewer Build Download Data for CF/ USB Disk Transfer Download Upload	Type : Watlow TS00 Series	▼			
O Ethernet Image: USB cable (N series only) Editor EasyBuilder5000 EasyConverter EasyPrinter EasyAddressViewer EasyAddressViewer Build Download Data for CF/ USB Disk Transfer Download Upload	Settings Reboot HMI				
Editor EasyBuilder5000 EasyConverter EasyPrinter Recipe/Extended Memory Editor EasyAddressViewer Build Download Data for CF/ USB Disk Transfer Download Upload Simulation	Connection				
EasyBuilder5000 EasyConverter EasyPrinter Recipe/Extended Memory Editor EasyAddressViewer Build Download Data for CF/ USB Disk Transfer Download Upload	O Ethernet O USB cabl	le (N series only)			
EasyBuilder5000 EasyConverter EasyPrinter Recipe/Extended Memory Editor EasyAddressViewer Build Download Data for CF/ USB Disk Transfer Download Upload					
EasyConverter EasyPrinter Recipe/Extended Memory Editor EasyAddressViewer Build Download Data for CF/ USB Disk Transfer Download Upload	Editor				
EasyPrinter Recipe/Extended Memory Editor EasyAddressViewer Build Download Data for CF/ USB Disk Transfer Download Upload		er5000			
Recipe/Extended Memory Editor EasyAddressViewer Build Download Data for CF/ USB Disk Transfer Download Upload	EasyCon	iverter			
EasyAddressViewer Build Download Data for CF/ USB Disk Transfer Download Upload Simulation	EasyPrinter				
Build Download Data for CF/ USB Disk Transfer Download Upload Simulation	Recipe/Extended Memory Editor				
Transfer Download Upload Simulation	EasyAddressViewer				
Download Upload	Build Download Data for CF/ USB Disk				
Download Upload	Transfer				
Simulation		Lipload			
On-line Simulation Off-line Simulation					
	On-line Simulation	Off-line Simulation			
Pass-through					
Pass-through	Pass-thro	ough			
Help Exit	Help				

Project Manager uploads and downloads projects to and from the Silver Series OIT, opens compiled projects in simulation and launches the other EZware-5000 programs.

		🗳 Recipe/Extended Memory Editor - [C:\Watlow\EZ5000\recipe\2 Loop Recipe.rcp]				
🕑 File Edit View Window Help 📃 🗗 🗙						
ADDRESS	Recipe Name	Set Point 1	High Process Alarm 1	Set Point 2	High Process Alarm 2	Control
0 0	Standard Process	450.5	500	487	529	
19	Special for Customer	235	250	215	250	
2 38	Military Specificati	425.1	450	375	425	
57	FDA Test	140.3	175	150.7	180	
1 76	CE Test	50	65	75	100	
5 95		0	0	0	0	
					>	
dy					NUM	
	ADDRESS 0 ADDRESS 0 0 1 19 2 38 3 57 4 76	ADDRESS Recipe Name ADDRESS Recipe Name O O Special for Customer 2 38 Miltary Specificati 3 57 FDA Test 4 76 5 95	Image: Second system Image: Se	Image: Second system Image: Second system Image: Second system High Process Alarm 1 0 0 Standard Process 450.5 500 1 19 Special for Customer 235 250 2 38 Military Specificati 425.1 450 3 57 FDA Test 140.3 175 4 76 CE Test 50 65 5 95 0 0 0	Image: Second system Seco	Image: Second

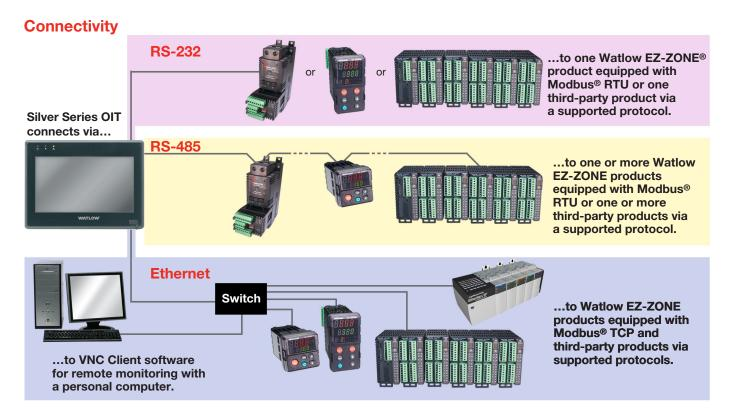
The Recipe/Extended Memory Editor configures memory files for use with Silver Series OITs and allows offline creation of recipes.

👺 F:\datalog3\20090812.dtl - EasyConverter	
Eile Edit View Options Help	
🖻 🖬 🗃 🖼 🕸 😵	
[Creation time]	^
Wed Aug 12 11:08:21 2009	
[Data] "Time", "Code", "PV", "SP"	
11:08:21,0,102.051,102.000	
11:08:26,1,102.144,102.000	
11:08:31,5,102.069,102.000	
11:08:36,5,101.767,102.000	
11:08:40,7,102.120,102.000	
11:08:46,1,102.054,102.000	
11:08:50,1,102.063,102.000 11:08:55,2,101.772,102.000	
11:09:01,4,101.941,102.000	
11:09:06,4,102.107,102.000	
11:09:10,6,101.970,102.000	
11:09:16,7,101.810,102.000	
11:09:20,7,102.068,102.000	
11:09:25,9,102.089,102.000	
11:09:31,10,102.019,102.000	~
Ready	

EasyConverter converts log files saved by the Silver Series OIT to file formats used by popular Window® software such as Microsoft® Excel.

Image: State Processing and the state of the state	
 Fast Selection Common Window Common Window Common Window Common Window Pressword Restriction Pressword Restrestriction Pressword Restriction Pre	
For Help, press F1 T500-0070-0000 (\$00 x 480) X = 40)1 Y = 473 CAP NI ,;;

EasyBuilder5000 provides a graphical screen designing environment with point-and-click access to features and drag-and-drop ease.



Ordering Information

Part Number	Description
TS00-0043-0000	4.3 in. (480 x 272) 65,536 (16-bit) color TFT LCD touchscreen, USB programming and two serial ports
TS00-0043-E000	4.3 in. (480 x 272) 65,536 (16-bit) color TFT LCD touchscreen, two serial ports and Ethernet
TS00-0070-0000	7 in. (800 x 480) 65,536 (16-bit) color TFT LCD touchscreen, USB, three serial ports and Ethernet
TS00-0100-0000	10 in. (800 x 480) 65,536 (16-bit) color TFT LCD touchscreen, USB, three serial ports and Ethernet

Accessories

Part Number	Description
0601-0001-0000	Controller support tools DVD-ROM with programming software and product manuals
0830-0750-0000	Power supply, Input: 85-264VAC, Output: 24VDC, 1.1A, 25W (not Class 2)
0847-0299-0000	Class 2 power supply, Input: 90-264VAC, Output: 24VDC, 1.3A, 31W
0219-0388-0000	TS00-0043-0000 or TS00-0043-E000 communication cable, 5-foot, COM1 (RS-485, 2-wire) to bare wires for Watlow EZ-ZONE® controller screw terminals
0219-0374-0000	TS00-0070-0000 or TS00-0100-0000 communication cable, 5-foot, COM1 (RS-485, 2-wire) to bare wires for Watlow EZ-ZONE controller screw terminals
0219-0382-0000	5-foot USB cable for downloading projects from a PC to the OIT
0830-0782-0000	Package of 5 ea. protective screen covers for the TS00-0043-0000 and TS00-0043-E000
0830-0753-0000	Package of 5 ea. protective screen covers for the TS00-0070-0000
0830-0754-0000	Package of 3 ea. protective screen covers for the TS00-0100-0000

EZ-ZONE® and Watlow® are registered trademarks of Watlow Electric Manufacturing Company.

Excel®, Microsoft® and Windows® are registered trademarks of Microsoft Corporation.

Modbus® is a registered trademark of Schneider Automation Incorporated.

Used with permission from Maple Systems, Inc., 2009.

To be automatically connected to the nearest North American Technical Sales Office:

1-800-WATLOW2 • www.watlow.com • inquiry@watlow.com

International Technical Sales Offices: Australia, +61 3 9335 6449 • China, +86 21 3532 8532 • France, +33 1 41 32 79 70 Germany, +49 (0) 72 53 / 94 00-0 • Italy, +39 024588841 • Japan, +81 3 3518 6630 • Korea, +82 2 2628 5770 Malaysia, +60 3 8076 8745 • Mexico, +52 442 217 6235 • Singapore, +65 6773 9488 • Spain, +34 91 675 12 92 Taiwan, +886 7 288 5168 • United Kingdom, +44 (0) 115 964 0777