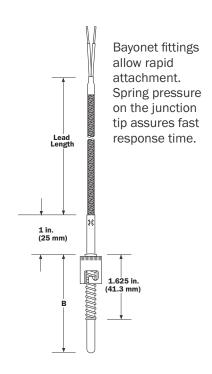
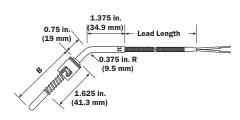


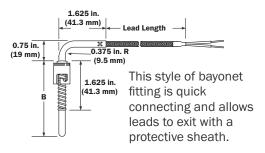
10 11




Rigid Sheath Fixed Bayonet Thermocouple







Metric sizes available for made-to-order units, consult factory.



11. Terminations/Options

A = Standard, 2 ½ inch split leads

B = 2 ½ inch split leads with #6 spade lugs

C = 2 ½ inch split leads with #6 spade lugs and BX connector

D = Standard male plug, quick disconnect

E = Standard female jack, quick disconnect

F = Miniature male plug, quick disconnect

G = Miniature female jack, quick disconnect

*Not available with 1/2 inch diameter sheath.

H = 1/4 inch push-on connector

R = Double slotted 12 mm bayonet cap, split end leads

S = Double slotted 15 mm bayonet cap, split end leads





www.zesta.com



SEN-30-1118

Ontario (Head Office)